

Product Information Version 1.0

## **ZEISS Smartproof 5**

Your Integrated Widefield Confocal Microscope for Surface Analysis in Quality Assurance and Quality Control

ZEISS

### Dedicated Design. Guided Workflow. Trusted Output.

In Brief
----------

>	The	Advantages
---	-----	------------


- > The Applications
- The Custom
- > The System
- > Technology and Details
- -----
- > Service

The versatile ZEISS Smartproof 5 widefield confocal microscope is your integrated system for surface analysis: fast, precise and repeatable.

Put it to work on a wide range of industrial applications – such as roughness and topographical characterization – that come up every day in QA/QC departments, production environments and R&D labs.

This productive and versatile confocal system is driven by powerful ZEISS Efficient Navigation (ZEN) software to bring you the added benefits of maximum user familiarity and increased productivity.







### Simpler. More Intelligent. More Integrated.

#### > In Brief

#### •••••

- > The Advantages
- > The Applications
- > The System
- > The System
- > Technology and Details
- .....
- > Service

#### Integrated & Robust Design

Smartproof 5 gives you the benefit of a fully integrated system design: optics, electronics and camera are all enclosed in the microscope with the number of cables minimized to eliminate clutter. The entire system is built in a compact manner and its sturdy construction withstands vibration so effectively that there is no need for extra anti-vibration equipment.

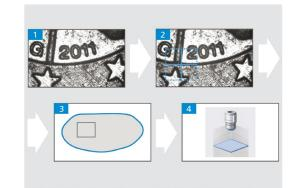
#### **Guided Workflows**

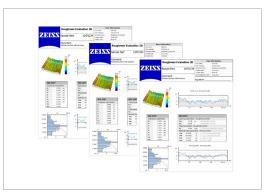
Thanks to the easy to operate system and to workflow routines in software, Smartproof 5 is well suited to production and process monitoring. Teachable inspection jobs and the workfloworiented graphical user interface (GUI) guide you through recurring tasks and ensure user-independent data acquisition as a basis for precise and repeatable results.

#### **Trusted Output**

Because of its patented Spinning Disc, Aperture Correlation technology, Smartproof 5 minimizes the time to result thus providing a perfect balance between high resolution and high speed. Dedicated ZEISS optics and proven components enable you to work effectively across a broad range of applications. Your Smartproof 5 comes with ConfoMap – the ZEISS version of MountainsMap – the gold standard in characterization software. You easily analyze your data according to international standards and create the respective reports. That's why Smartproof 5 is preferred for routine topography and roughness measurements.







### Your Insight into the Technology Behind It

#### > In Brief

#### > III DHEI

#### > The Advantages

.....

- > The Applications
- > The System
- > Technology and Details
- Service

### Integrated & Robust Design

#### for Top Performance

Smartproof 5's robust design offers you the choice of installing and running it in many different working environments – not only in labs but also on the shop floor, even without additional antivibration equipment. The scanning stage has a surface area of 300 mm × 240 mm with threaded holes, enabling you to mount holders or fixtures for any parts to be measured. The travel range of 150 mm × 150 mm allows you to analyze different regions on a large part or multiple parts in one pass. Your Smartproof 5 monitors the status of its own mechanical components to ensure optimal performance and preventive detection of potential service issues. The new ZEISS lens class C Epiplan-Apochromat has been especially designed for confocal systems. These high numerical aperture lenses are optimized for violet light (405 nm) – the wavelength used for widefield confocal imaging – but do also perform excellent in the visible light. These images form the basis for generating topography. True-tolife surface reconstructions can be generated by overlaying texture information generated by widefield imaging.







### Your Insight into the Technology Behind It

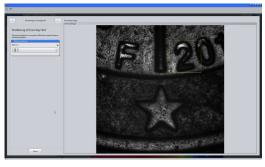
#### > In Brief

- .....
- > The Advantages
- > The Applications
- > The System
- > Technology and Details
- .....
- Service


#### **Guided Workflows for Precise Navigation**

Orientation is always easy with Smartproof 5 thanks to its integrated graphical user interface based on the ZEISS Efficient Navigation (ZEN) software that supports seamless macro-to-detail workflows.

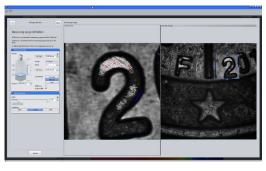
The overview image size is 4 mm × 4 mm, within which you can easily define the position to be measured. You can also set up a coordinate system for performing repeatable examinations of samples in the future. The acquired data is automatically transferred to Confomap software, allowing you to process and analyze the 3D properties of your sample. Your workflow can be saved, ready to perform the same microscopic 3D analysis again and again.



A) Easily navigate on the sample surface via an overview image.



*C)* Make use of powerful measurement tools in Confomap to analyze your acquired data.



B) A wizard guides you thorough the image acquisition.

1	No.	Service II	Fueld.	Oranizer Firms	Lat Ormal Tree	
	Column - Manuary - Named - 18 Sect. 1918	Fabric Carmon Share we from		NAME OF A D. COLLARS.		
				LIND DAAD DAW		
				LINE RADIAL PM		
		945478	863-633			
( tel a)						
	Pulla Explore: Questor Tel		Staty on the Review			
	18+38	-HANS		LOW REAL PROPERTY.		
building spech	781.38	963455				
	28x.ht	063455	Designation for Tale PCR			
	Coverso: Anui Roughmen Tier			E25000EX 42442 PM		
	2m.ht	3654%		\$25008.842534 PM		
nut D	Stud Parc 30x 3x2 Title Accura IEGE HOE		865-638	KLODORASCOM AM		
40	Pauluk	985470	803-633	SASTORA SEALOF AN		
	F8+3.6	985470	803-633	12110308430.00044		
fue la	79x16	90.9431	801400	DALARD BADDER PM		
	Lint2d Til-Topi			DISTORATION PM		
	New York New York			12/06/08 a 340-02 PM 12/02/08 a 10-06/08 and		
				Lippolations pro		
	haring					
Enable first agend	Nav Inte Million & Tuna Servelo Inte			LODGE AND PA		
	Printed reprinting the bootstand			LODDING MANY PM		
	Page No. 10 - Northern Franklinn	10.5470		STATE IN A DOUGLASS		
	1994.00 X 15: Segn Fage Access (2019-co.) (84: Assisted 36: 32) Yan Norma (30) Segn (10)		Composite Convention	LOOKLAPSIAN		
	D. Dr. Druge Tape Assemble Drugs 101 - Assemble Drug Tape Reveal OF Data 14	805-02	Comparts Connector Comparts Connector	LOUBLE DIST.	S S (PE) S (SEP 444	
	Teste		MME	102834813.84	110004000	
	Text 3.8 mb			LOOSIANS FO		
	har hit			LANTINGTON	LINDOADCHM	
	tarina			LOBINITIAN		
	having hereing			LOBINITION		
	Nacion Nacion			LOCAL DESCRIPTION OF		
				LOUISIANCEM		
	Politika di kultura harandari Indira di al'untura harandari	Send Haven	Marchine .	LOD THE LODGE MA	LOLING SHARP IN	
			Select Shock		Librard Adapt PM	
	NO THE DAY LINE OF			10 DOLLAR	LID-RD SILM PM	
	Pead	80.45		10.0012.0PM	LID 200 TABLE MA	
	more laws					Page 100 0

D) Your work is always accessible in a structured archive and can be reused for consecutive analyses.

### Your Insight into the Technology Behind It

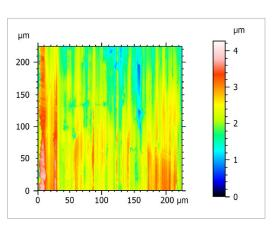
#### > In Brief

#### > The Advantages

- > The Applications
- > The System
- > Technology and Details
- > Service

#### Output You Can Trust, Over and Over Again

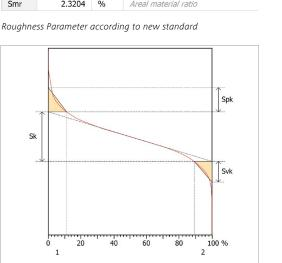
Smartproof 5 components are motorized so the software can monitor the status of each component. As a result workflows for repetitive aquisitions can be set up easily. By using the powerful ConfoMap software you can analyze geometrical parameters of your sample or carry out roughness analyses in 2D (profile) and 3D (area). The latter are based on ISO standards. Then create your reports with ease using the built-in reporting tools.

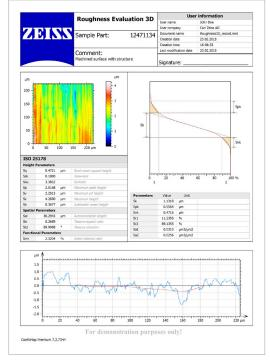


Heightmap surface representation

#### ISO 25178

Height	Parameters		
Sq	0.4721	μm	Root-mean-square height
Ssk	0.1880		Skewness
Sku	3.3852		Kurtosis
Sp	2.0168	μm	Maximum peak height
Sv	2.2513	μm	Maximum pit height
Sz	4.2680	μm	Maximum height
Sa	0.3677	μm	Arithmetic mean height
Spatial	Parameters		
Sal	30.2943	μm	Autocorrelation length
Str	0.2689		Texture-aspect ratio
Std	89.9988	0	Texture direction
Functio	nal Paramete	rs	
Smr	2.3204	%	Areal material ratio





Report with 3D surface and 2D profile

0.0256 µm3/µm2 Advanced surface study with Core Roughness analysis

Unit

um3/um2

Value

1.1310 μm

0.5564 μm

0.4715 μm

11.2355 %

89.1355 % 0.0313

Parameters

Sk

Spk

Svk

Sr1

Sr2

Sa1

Sa2

# **Tailored Precisely to Your Applications**

> In Brief


> The Advantages

> The Applications

\_\_\_\_\_

- > The System
- > Technology and Details
- > Service


Typical Applications, Typical Samples	Task	ZEISS Smartproof 5 Offers
Micro-manufacturing	Measurement of 3D geometrical features	The overview image allows you easy navigation to the region of interest. An extensive set of 3D roughness and measuring tools gives you the ideal means of analyzing small surface regions that are inaccesible to conventional measurement devices.
Medical Devices	Measurement of roughness on implants	The confocal method used at a very high level of precision enables non-contact roughness measurements on ceramic and metallic surfaces. 3D roughness parameters provide additional important information to guarantee optimal performance of your product.
Micro-optics	Quantification of form parameters	Confocal imaging allows geometric measurements on soft and sensitive surfaces without modifying the results. ConfoMap software offers a large number of surface characterization parameters.
Electronics	Qualification of traces	Highly reflective traces on dark substrates can be imaged all at once thanks to the powerful HDR-function. A valid qualification of the geometry can easily be performed.
Automotive & Aerospace	Roughness, edge and wear measurments	The fast widefield aperture correlated confocal acquisition combined with the fast and very sensitive detector provides fast, precise and accurate measurement results. In addition to the common 2D roughness values, 3D parameters give you a much better understanding of your surface properties.



### **ZEISS Smartproof 5 at Work**



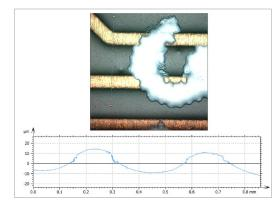
- > The Advantages
- 5
- > The Applications
- > The System
- > Technology and Details
- ---
- Service



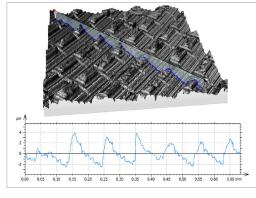
Laser structured surface, 3D view of color coded height map with texture overlay, C Epiplan-Apochromat 50×/0.95




8 nm step height standard, height map, C Epiplan-Apochromat 50×/0.95



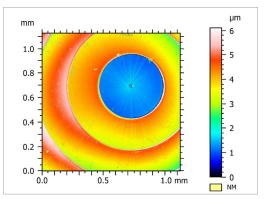
Profile measurement of a circuit board, 3D view with true color overlay, C Epiplan-Apochromat 10×/0.4



Milled aluminum surface, 3D view with texture overlay, C Epiplan-Apochromat 20×/0.7



Silver finger on solar cell surface, 3D view of color coded height map with texture overlay, C Epiplan-Apochromat 50×/0.95



Diffractive optics, color coded height map, C Epiplan-Apochromat 10×/0.4

### **Your Flexible Choice of Components**

>	In Brief
>	The Advantages
>	The Applications
>	The System
> >	



#### 1 Microscope

Smartproof 5 consisting of:

3

1

ZEISS

- Scan head with fine Z-drive and 4-megapixel camera
- Stand with coarse Z-drive

#### 2 Objectives

- EC Epiplan-Neofluar 2.5x/0.06 (always included)
- C Epiplan-Apochromat 5×/0.2
- C Epiplan-Apochromat 10×/0.4
- C Epiplan-Apochromat 20×/0.7
- C Epiplan-Apochromat 50×/0.95

- LD C Epiplan-Apochromat 50×/0.6 (long working distance)
- LD C Epiplan-Neofluar 100×/0.75 (long working distance)

#### 3 Stages

- Scanning stage,150 mm × 150 mm
- Fixed stage

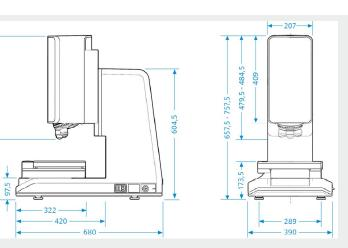
#### **4 Computer System**

- PC system with Smartproof ZEN software
- Monitor
- 3D mouse for control of XYZ axes

# System Overview



- > The Applications
- > The System
- > Technology and Details
- > Service



#### System Components

657,5 - 757,5

273 - 278 -

Optical Unit	Containing the fine Z-drive, the illumination with 405 nm, red, green and blue light, the widefield spinning disc aperture correlation module, 4 megapixel camera and 6 times objective nosepiece.			
Objectives	2.5x lens for overview and navigation, 5x to 100x high numerical aperture lenses, specially designed for 405 nm as well as white light.			
Stage	Powered by a stepper motor with integrated controller, which makes it possible to move to relevant areas of the sample in a reproducible manner. Alternatively, a fixed stage is available.			
Stand	Powered by a motorized Z-drive for sample height adjustment and including controlling electronics.			
3D Mouse	Offering intuitive operation of all XYZ axes, including coarse and fine Z-drive			
PC	Containing the Smartproof 5 application software and connected to the camera via USB 3 and to the stand via USB 2.			

### **Technical Specifications**

#### > In Brief

••••••
> The Advantages
> The Applications

```
> The System
```

#### > Technology and Details

Service

Image Field According to Objective Magnification	Objective Magnification and Numerical Aperture	Field of View (µm × µm)	Working Distance (mm)			
	5×/0.2	2250 × 2250	21			
	10×/0.4	1125 × 1125	5.4			
	20×/0.7	562 × 562	1.3			
	50×/0.95	225 × 225	0.22			
	50×/0.6	225 × 225	7.6			
	100×/0.75	112 × 112	4.0			
Image Pixel Resolution	2048 × 2048 pixels					
Lateral Resolution (Line-space Pattern) Using 50×/0.95	0.13 µm					
Lateral Measurement Uncertainty 1)	$\pm 0.1~\mu\text{m}$ $\pm 0.008 \times \text{L}$ (or better)					
Vertical Measurement Uncertainty <sup>1), 2)</sup>	$\pm 0.1~\mu m~\pm 0.012~\times$ L (or better)					
Movement Resolution of Z-Drive	1 nm					
Illumination	405 nm LED for confocal imaging and RGB LEDs for color imaging					
Camera Frame Rate	50 fps at 2048 x 2048 pixels using USB 3					
Color Depth	10 bit					
Height Scanning Range	Up to 5 mm					
Maximum Height of Work Piece	100 mm					
Maximum Weight of Work Piece	5 kg					
Scanning Stage Size and Travel Range in X and Y	300 mm × 240 mm 150 mm × 150 mm					
Image Data Processing and Measurements	2D: distance, height, angle, constructed elements, profile roughness based on ISO 4287					
	3D: lateral distances, 3D distance, height, angle, constructed points, area, volume, areal roughness according to ISO 25178					
	Additional: Alignment, form removal, filters, noise cut, reporting.					

<sup>1)</sup> When measuring a standard sample with C-Epiplan-Apochromat 50×/0.95 under setup conditions recommended in the user manual.

<sup>2)</sup> When using the "accurate"-mode for acquisition

### Count on Service in the True Sense of the Word

- > In Brief
- -
- > The Advantages
- > The Applications
- > The System
- .....
- > Technology and Details
- . Comilao
- > Service

By choosing Smartproof 5 from ZEISS, you've put reliability and availability among your top priorities for quality assurance and quality control.

#### Your Performance. Our Support.

Your Smartproof 5 is designed for a long, productive life. However, should you ever have a question about the technology or how to use it, a dedicated team of experts will be available by phone, e-mail or remote access.

Because Your Standards Are Uncompromising: Service Agreements with Connected Assistance

If you rely on a high level of availability, you are well served by our ZEISS Protect Service Agreements. You can be sure of priority service and shorter response times as well as rapid repairs – and with Protect premium, all of that comes for a flat fee.







Benefit from the optimized performance of your microscope system with services from ZEISS – now and for years to come.

>> www.zeiss.com/microservice





Carl Zeiss Microscopy GmbH 07745 Jena, Germany microscopy@zeiss.com www.zeiss.com/smartproof

